R&S®ZNLE Vector Network Analyzer Measurements as easy as ABC





R&S®ZNLE Vector Network Analyzer At a glance

The R&S®ZNLE makes vector network analyzer measurements as easy as ABC: easy to configure, easy to calibrate, easy to measure. The renowned high-quality design, an innovative user interface and its compact size make the R&S®ZNLE ideal for basic VNA applications.

The R&S°ZNLE is a two-port vector network analyzer that can be used for bidirectional measurements of S-parameters S_{11} , S_{21} , S_{12} and S_{22} on passive components. Ordering the R&S°ZNLE requires only two decisions: the frequency range and whether or not you need a GPIB interface.

The analyzer is available with a frequency range of 1 MHz to 3 GHz (R&S°ZNLE3) or 1 MHz to 6 GHz (R&S°ZNLE6). The optional GPIB interface lets you connect a controller to remotely control the R&S°ZNLE. As a standalone instrument, the R&S°ZNLE does not require an external PC to configure the setup. You can start measuring immediately after you switch on the instrument.

Key features

- Frequency range from 1 MHz to 3 GHz or 1 MHz to 6 GHz
- I Two-port vector network analyzer with a full S-parameter test set for bidirectional measurements on passive components
- Wide dynamic range of up to 120 dB (typ.)
- Measurement bandwidths from 1 Hz to 500 kHz
- Fast measurements, i.e. 8.7 ms for 401 points (100 kHz IFBW, 200 MHz span, corr. off)
- I Compact size (depth 24 cm) and low weight (6 kg)
- Standalone instrument with 10.1" WXGA touchscreen
- Windows 10 operating system



R&S®ZNLE **Vector Network Analyzer** Benefits and key features

An economical instrument with solid performance

- Compact vector network analyzer
- Low trace noise for high accuracy
- High measurement speed

⊳ page 4

User interface with multi-touchscreen

- Wide 10.1" WXGA touchscreen
- Clearly structured user interface
- Undo/redo softkey for user-friendly operation
- Fully integrated context-sensitive help menu

⊳ page 5

Standard instrument for use in a lab

- Calibration units for quick calibration
- De/embedding functionality and fixture compensation
- Remote controllable with LAN and GPIB option

⊳ page 8

An economical instrument with solid performance

The R&S°ZNLE is a plug-and-play vector network analyzer containing everything needed to start a measurement. With a fully integrated powerful PC platform running the Windows 10 operating system, the R&S°ZNLE is a complete standalone analyzer. The solid-state hard disk delivers fast boot time and the reliability required for demanding applications. Configure measurements right on the R&S°ZNLE and save valuable bench space since there is no need for a mouse, keyboard and external monitor. Simply plug in the instrument and start measuring.

Compact vector network analyzer

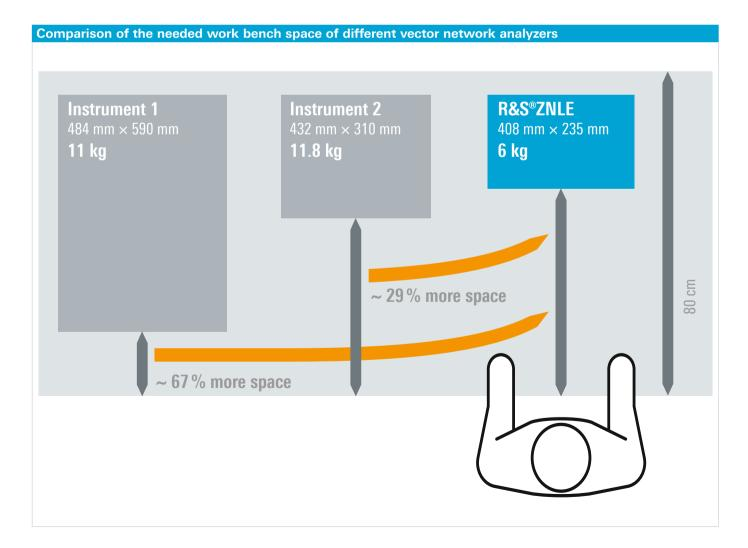
Vector network analyzers such as the R&S°ZNLE characterize electronic networks by measuring the magnitude and phase of S-parameters. Featuring an instrument depth of less than 24 cm and weighing only around 6 kg, the R&S°ZNLE is the most compact instrument in its class.

Low trace noise for high accuracy

The R&S°ZNLE offers a low trace noise of typ. 0.001 dB (at 10 kHz measurement bandwidth). This allows highly accurate, stable and repeatable measurements even at wider IF bandwidths. Using larger measurement bandwidths, the R&S°ZNLE can perform faster measurements while still delivering excellent trace stability.

High measurement speed

The R&S°ZNLE is up to 10 times faster than similar instruments. With a measurement speed of 9.6 ms for 201 points (100 kHz IFBW, 200 MHz span, full two-port calibration) and fast LAN or IEC/IEEE data transfer, the R&S°ZNLE is ideal for your everyday testing needs.



User interface with multi-touchscreen

Wide 10.1" WXGA touchscreen

The wide 10.1" multi-touchscreen is perfect for displaying setups and arranging measurements as required by the current application. Simply drag and drop to adapt the layout to your needs. The multi-touch capability of the R&S®ZNLE lets you do more than just move the traces around with the touch of a finger. You can also use gesturing to zoom in and out.

Clearly structured user interface

The R&S®ZNLE features a user interface that is simple and clearly structured. Configure measurements in just a few steps. Drag and drop traces, channels and diagrams to achieve your ideal layout. Save, reload and switch between different setups with just a few screen taps.

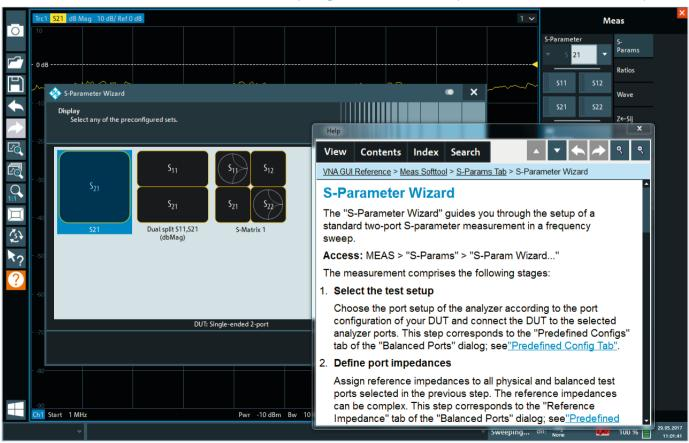
Undo/redo softkey for user-friendly operation

Use the undo and redo softkeys to cancel and restore measurement configurations. Check the influence of a measurement setting and revise it quickly, without having to reconfigure the entire measurement. To restart a setup from scratch, just press the Preset key.

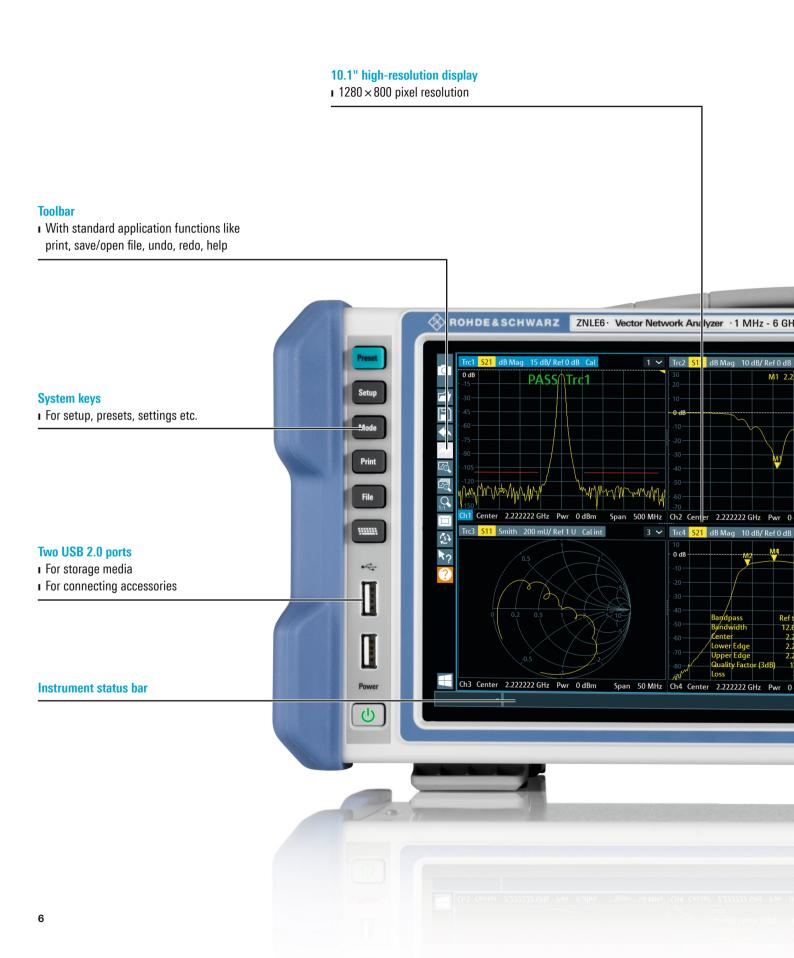
Fully integrated context-sensitive help menu

Thanks to the fully integrated help menu, help is just a click away. In every dialog window, the R&S®ZNLE has a help button that takes you directly to the relevant section of the user manual. The help softkey is located on the left side of the display and can be accessed at any time. An integrated search function lets you quickly find different topics and functions.

Overview of the R&S°ZNLE user interface. Here the wizard for easy configuration of S-Parameters is opened as well as the context-sensitive help menu.



Front panel overview





Standard instrument for use in a lab

The calibration wizard provides an overview of the possible calibration methods for easy selection.



The fixture compensation menu offers a good overview of all available compensation methods.



In development, it is often necessary to quickly measure passive components. The R&S°ZNLE not only delivers solid RF performance, it also offers features that make your life easier.

Calibration units for quick calibration

The R&S°ZNLE calibration wizard guides you through the calibration process. Manual calibration kits and automatic calibration units are supported.

The analyzer's automatic calibration unit minimizes the time needed to perform a full system error correction. The calibration unit is ready for use right after it is connected to the R&S°ZNLE. It only takes a few steps to calibrate the setup. This is especially an advantage in production environments, helping you save time and maximize throughput.

The following calibration procedures are available:

- I Reflection normalization open or short
- Reflection OSM (OSL)
- I Enhanced reflection normalization OM or SM
- Transmission normalization (response calibration)
- I Transmission normalization both (response calibration)
- One path two ports
- I TOSM (SOLT)
- UOSM (only with calibration unit)

De/embedding functionality and fixture compensation

It is often necessary to characterize single components that are specified together with a matching network. The R&S°ZNLE can embed the DUT into virtual matching networks to achieve realistic conditions when simulating the DUT in its operational environment. The R&S°ZNLE offers a choice of predefined matching network topologies. It is also possible to read *.s2p files into the R&S°ZNLE and use them for embedding/deembedding.

The fixture compensation feature corrects the measurement results by compensating for the effect of a test fixture.


Remote controllable with LAN and GPIB option

The R&S°ZNLE can be remote controlled via the integrated LAN interface. The optional GPIB interface lets you connect a controller to remotely control the R&S°ZNLE. Data is transmitted bidirectionally on the 8-bit parallel bus. The data measured during a sweep is transferred to the controller while the next sweep is in progress. As a result, the R&S°ZNLE has a virtually negligible data transfer time.

Specifications in brief

Specifications in brief		
Frequency range	R&S®ZNLE3	1 MHz to 3 GHz
	R&S°ZNLE6	1 MHz to 6 GHz
Measurement time	201 points, 100 kHz IFBW, 200 MHz span, full two-port calibration	9.6 ms
Data transfer	IEC/IEEE (201 points)	3.0 ms (typ.)
	HiSLIP with 1 Gbit/s LAN	typ. 2.5 ms
Dynamic range	10 Hz measurement bandwidth	up to 120 dB (typ.)
Output power		up to +2 dBm (typ.)
Measurement bandwidths		1 Hz to 500 kHz (in steps of 1/1.5/2/3/5/7)
Frequency resolution		1 Hz
Measurement points per trace		1 to 5001
Operating system		Windows 10

The R&S°ZNLE saves a lot of space on the work bench for measurements setups, e.g. to tune filters.



Ordering information

Designation	Туре	Order No.			
Base Unit					
Vector Network Analyzer, 1 MHz to 3 GHz, two ports, N(f)	R&S°ZNLE3	1323.0012.53			
Vector Network Analyzer, 1 MHz to 6 GHz, two ports, N(f)	R&S®ZNLE6	1323.0012.56			
Options					
GPIB Interface	R&S®FPL1-B10	1323.1890.02			
Accessories					
Calibration Kit					
Calibration Kit, N, 50 Ω , 0 Hz to 3 GHz	R&S®ZCAN	0800.8515.52			
Calibration Kit, N (m), 50 Ω, 0 Hz to 9 GHz	R&S®ZV-Z170	1317.7683.02			
Calibration Kit, N (f), 50 Ω, 0 Hz to 9 GHz	R&S®ZV-Z170	1317.7683.03			
Calibration Kit, 3.5mm (m), 50 Ω , 0 Hz to 15 GHz	R&S®ZV-Z135	1317.7677.02			
Calibration Kit, 3.5mm (f), 50 Ω, 0 Hz to 15 GHz	R&S®ZV-Z135	1317.7677.03			
Calibration Unit					
Calibration Unit, 2 Ports, N(f), 100 kHz to 8.5 GHz	R&S®ZN-Z151	1317.9134.72			
Calibration Unit, 2 Ports, SMA(f), 100 kHz to 8.5 GHz	R&S®ZN-Z151	1317.9134.32			
Cables					
N (m)/N (m), 50 Ω , length: 0.6 m/0.9 m, 0 Hz to 18 GHz	R&S®ZV-Z191	1306.4507.24/36			
N (m)/3.5 mm (m), 50 Ω , length: 0.6 m/0.9 m, 0 Hz to 18 GHz	R&S°ZV-Z192	1306.4513.24/36			
Accessories					
Protective Hard Cover	R&S®FPL1-Z1	1323.1960.02			
Transport Bag, transparent cover	R&S®FPL1-Z2	1323.1977.02			
Carrying vest holster	R&S®FPL1-Z3	1323.1683.02			
Anti-glare film	R&S®FPL1-Z5	1323.1690.02			
Rack mount kit	R&S®FPL1-Z6	1323.1954.02			

Warranty			
Base unit		3 years	
All other items 1)		1 year	
Options			
Extended Warranty, one year	R&S®WE1	Please contact your local Rohde & Schwarz sales office.	
Extended Warranty, two years	R&S®WE2		
Extended Warranty with Calibration Coverage, one year	R&S°CW1		
Extended Warranty with Calibration Coverage, two years	R&S°CW2		
Extended Warranty with Accredited Calibration Coverage, one year	R&S®AW1		
Extended Warranty with Accredited Calibration Coverage, two years	R&S®AW2		

¹⁾ For options that are installed, the remaining base unit warranty applies if longer than 1 year. Exception: all batteries have a 1 year warranty.

From pre-sale to service. At your doorstep.

The Rohde & Schwarz network in over 70 countries ensures optimum on-site support by highly qualified experts. User risks are reduced to a minimum at all stages of the project:

- Solution finding/purchase
- I Technical startup/application development/integration
- Training
- Operation/calibration/repair



Service that adds value

- Customized and flexible
- Uncompromising quality
- Long-term dependability

Rohde & Schwarz

The Rohde & Schwarz electronics group offers innovative solutions in the following business fields: test and measurement, broadcast and media, secure communications, cybersecurity, monitoring and network testing. Founded more than 80 years ago, the independent company which is headquartered in Munich, Germany, has an extensive sales and service network with locations in more than 70 countries.

Sustainable product design

- Environmental compatibility and eco-footprint
- Energy efficiency and low emissions
- Longevity and optimized total cost of ownership

Certified Quality Management ISO 9001

Certified Environmental Management ISO 14001

Rohde & Schwarz GmbH & Co. KG


www.rohde-schwarz.com

Rohde & Schwarz training

www.training.rohde-schwarz.com

Regional contact

- Europe, Africa, Middle East | +49 89 4129 12345 customersupport@rohde-schwarz.com
- North America | 1 888 TEST RSA (1 888 837 87 72) customer.support@rsa.rohde-schwarz.com
- Latin America | +1 410 910 79 88 customersupport.la@rohde-schwarz.com
- Asia Pacific | +65 65 13 04 88 customersupport.asia@rohde-schwarz.com
- China | +86 800 810 82 28 | +86 400 650 58 96 customersupport.china@rohde-schwarz.com



R&S® is a registered trademark of Rohde & Schwarz GmbH & Co. KG Trade names are trademarks of the owners PD 5215.1882.12 | Version 01.00 | June 2017 (as)

R&S®ZNLE Vector Network Analyzer

Data without tolerance limits is not binding | Subject to change © 2017 Rohde & Schwarz GmbH & Co. KG | 81671 Munich, Germany

